LSEL6330SE

LG Pro Builder

6.3 cu. ft. Electric Slide-in Range

- EasyClean®
- 2 Dual Elements (UltraHeat[™])
- Slide-in Design
- 6.3 cu ft. Large Capacity



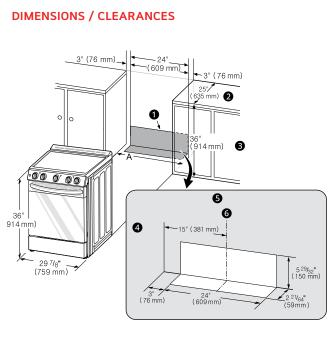




COLOR AVAILABILITY	
LSEL6330SE – Stainless S	teel
CAPACITY	
Oven Capacity	6.3 cu. ft.
OVEN FEATURES	
Convection System	No
Oven Cooking Modes	Warm, Bake, Broil, EasyClean®
Infrared Heating [™] System	No
Air Sous Vide	No
Built-in Air Fry	No
Temperature Probe	No
Oven Racks	2 Standard
Number of Rack Positions	7
Broil Element	2,600W
Bake Element	2,300W
EasyClean®	Yes
Self Clean	No
GoCook Smart Oven Light	No
Door Lock	No
Automatic Safety Shut-Off	No
COOKTOP FEATURES	
Cooktop Type	Radiant
Number of Elements	4
Element Size / Wattage	
Left Front	Dual 9" / 6" - 3,200W / 1,400W (UltraHeat™)
Left Rear	6" / 1,200W
Center	-
Right Front	Dual 9" / 6" - 3,200W / 1,400W (UltraHeat [™])
Right Rear	6" / 1,200W
Hot Surface LED Indicator	Yes
CONTROLS	
Cooktop Control Type	Front Knobs
Oven Control Type	Front Knob
Display	No
Language	English

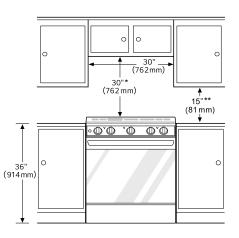
Kitchen Timer	No	
Timed Cook	No	
Clock	No	
Temperature Unit of Measure	°F	
Cooking Complete Reminder Volume	No	
Oven Control Lock	No	
CONVENIENCE		
Storage Drawer	No	
ADA Compliant	Yes	
Sabbath Mode	No	
SMART FEATURES		
Wi-Fi Enabled	No	
ThinQ [®] Technology	No	
SmartDiagnosis™	No	
NFC Tag On	No	
FINISHES AND APPEARANCI	Ē	
Fingerprint & Smudge Resistant Exterior	No	
Cooktop Finish	Black Ceramic Glass w/Gray Pattern	
Handle / Knobs	Stainless Steel Appearance	
Oven Door Feature	WideView [™] Window	
TECHNICAL SPECS		
ENERGY STAR [®] Certified	Yes	
Required Power Supply	120/208-240 V, 60 Hz, 3-Wire or 4-Wire	
Minimum Circuit Rating	40 Amp	
kW Rating at 208V	8.6 kW	
kW Rating at 240V	11.4 kW	
Power Cord	Not Included	
Electrical Receptacle	4-Wire (14-50R) 3-Wire (10-50R)	
Power Outlet Location	See Installation Diagram	

INCLUDED ACCESSORIES	
2 Standard Racks, Rear Filler Kit,	Anti-tip Kit
OPTIONAL ACCESSORIES	
Slide-in Range Filler Kit (Side Gaps)	LSFL301S
DIMENSIONS / CLEARANCES	/ WEIGHTS
Product Dimensions (W x H x D w/Handle)	29 7/8" x 37 1/4" x 29 7/32"
Product Height to Cooking Surface	36"
Cutout Dimensions (W x H x D)	30" x 36" x 25"
Carton Dimensions (W x H x D)	32 1 /2" x 44" x 30 1 /2"
Approx. Weight (Carton)	162 lbs.
LIMITED WARRANTY	
Parts and Labor	1 Year



DIMENSIONS / CLEARANCES

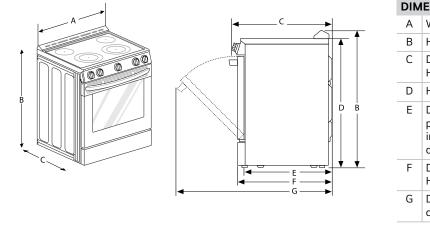
- A Cabinet Opening 30" (762 mm)
- 1 Acceptable electrical outlet area
- 2 Normal counter top depth
- 3 Counter top height
- 4 Cabinet
- 5 Wall
- 6 Center



MINIMUM DIMENSIONS

- *30" (76.2 cm) minimum clearance between the top of the cooking surface and the bottom of an unprotected wood or metal cabinet; or 24" (60.9 cm) minimum when bottom of wood or metal cabinet is protected by not less than 1/4" (6.4 cm) flame retardant millboard covered with not less than no. 28 MSG sheet steel, 0.015" (0.381 mm) stainless steel, 0.024" (0.610 mm) aluminum or 0.020" (0.508 mm) copper.
- **15" (38.1 cm) minimum between countertop and adjacent cabinet bottom.

DIMENSIONS / CLEARANCES



NIN	IENSIONS / CLEARANCES	
A	Width	29 7 / ₈ " (758.8 mm)
В	Height	37 1 / 4 " (946 mm)
С	Depth (Includes Door Handle)	29 7 / ₃₂ " (742 mm)
D	Height (Excludes Vent Trim)	36" (914 mm)
E	Depth (Includes only the product body that is loaded into the cabinet. Excludes door and handles)	24 25/₃₂" (628.4 mm)
F	Depth (Excludes Door Handle)	26 27/₃₂" (682 mm)
G	Depth when door is fully opened	48 5 / ₈ " (1235.9 mm)



Business Solutions